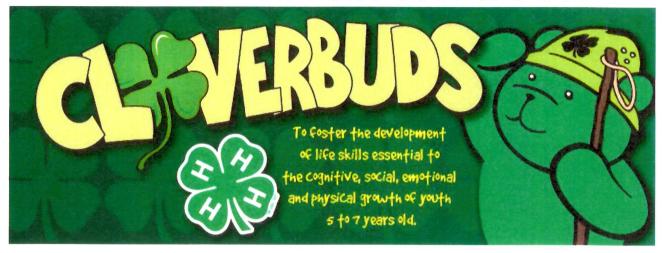


CLOVERBUD RECORD BOOK



INTRODUCTION PAGE

Records for this book are from O	ctober to September
Name	
Address:	
Name of School Attended	
Name of 4- H Club	
Grade:N	lumber of years in 4-H Cloverbuds
My Signature	

THIS IS ME

Insert a photo of you or draw a picture of you in the box below.

My Hair is:	_ (color)
My Eyes are:	_ (color)
My Favorite Animal is:	
My Favorite Food is:	
My Favorite Sport is:	



My 4-H Cloverbud Story

Tell us what you liked about being in 4-H. What was your favorite thing? What did you do? What would you like to do next year? Include any pictures you have on a separate sheet.

The 4-H Emblem is:

A green four-leaf clover with the letter "H" on each leaf is the emblem. Each "H" stands for a part of the pledge -Head,

Heart, Hands, Health



The 4-H Colors Are:

Green and White.

Green symbolizes nature's most common color. White symbolizes purity.

The 4-H Motto is:

"To Make The Best Better"
This motto challenges everyone involved in 4-H to do the very best job they can.

Flag Pledges

The American Flag Pledge:

"I pledge allegiance to the flag of the United States of America, and to the republic for which it stands, one nation under God, indivisible, with liberty and justice for all."

(When repeating the pledge, your right hand should be placed over your heart, which is on the left side.)

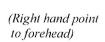
The National 4-H Pledge:

I Pledge:



My Head to clearer thinking


My Heart to Greater loyalty



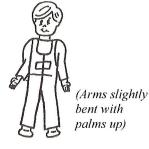




My Hands to larger service, and



My Health to better living for my club, my community, my country, and my world.



What did I learn this year?

4-H PLEDGE
I pledge my to clearer thinking, my
to greater loyalty, my
to larger service, and my
to better living, for my club, my
community, my country and my world.

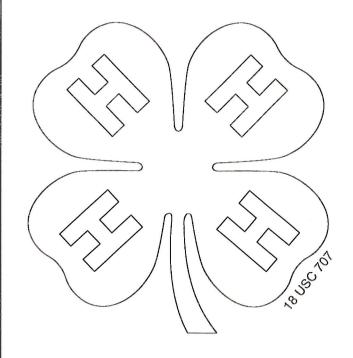
COLOR THE CLOVER

What color is the 4-H clover? Color the clover to the right using the correct 4-H colors.

The 4-H Motto

To make the

Better!



MY 4-H CLUB

A 4-H club is a group in my area that meets to learn about 4-H, works together, and has fun. The 4-H club has adult leaders who tell me about events and activities happening in 4-H. Project leaders help members learn more about projects.

My Club name is: _		
My Club meets on		
•	(day of month)	
At		
	(name of location)	

MY CLUB OFFICERS



President:
Vice-President:
Secretary:
Treasurer:
Club Reporter:
Other:

MY 4-H LEADER (S)

4-H CLUB FUN

	date	
	date	
w a picture or write a story abou	ut the club activity you liked best.	
aw a picture or write a story abou	ut the club activity you liked best.	
aw a picture or write a story abou	ut the club activity you liked best.	
aw a picture or write a story abou	ut the club activity you liked best.	
w a picture or write a story abou	ut the club activity you liked best.	
w a picture or write a story about	ut the club activity you liked best.	
aw a picture or write a story abou	ut the club activity you liked best.	
aw a picture or write a story abou	ut the club activity you liked best.	

4-H COUNTY FUN

date
date
date
 date
 date
date

MY PROJECT FUN

Draw a picture, insert a photo, or write about the exhibits you had at the Reno County Fair.
Parent Comments — Tell us what you enjoyed about your child being in the Cloverbud Project. What learning did you see in your child? How can we make this experience better?

4-H Cloverbud Supporting Material

Put clippings and pictures of different 4-H activities you participated in here.

ADAPTED FROM: UNIVERSITY OF NEVADA JEFFERSON COUNTY UNIVERSITY OF WASHINGTON KSTATE RESEARCH EXTENSION RENO COUNTY